

President: Pat Wicker (503) 612 8497 Vice President Carl Petterson (503) 245 8335 (503) 324 9514 Treasurer **Bud Statton** (503) 761 4446 Membership Dave Francisco Photographer Gary Hart (360) 695 3740 Photographer Chuck Clark (360) 253 2530 Photographer Carl Petterson (503) 245 8335 Editor Bob Diffely (503) 246 9206 Webmaster Greg Dermer (503) 281 9238 Member at large Bill Miller (503) 246 2175 Web site http://users.easystreet.com/depmco/pme or

pwicker@aracnet.com tomten@easystreet.com BudStatton@worldnet.att.net frisco@hevanet.com hartmetal@msn.com chuckc2@attbi.com tomten@easystreet.com blinda@saw.net depmco@easystreet.co bilau@gte.net

Last Month's Meeting was at Paul and Sharon Lawson's

hanger in Vancouver, WA. And what a hanger. This one contained a 1909 Avery steam tractor, a 1951 Mack truck, a calliope, a shop, several old/antique autos and, of course,

planes and plane supplies. But wait, there's also a private control tower with a panoramic view of the airport. What a place for collecters to meet. Many thanks to Paul and Sharon (pictured at right) for their generous hospitality.

In addition to the showing of exceptional projects (shown in the following

pages) a new set of key officers volunteered at this meeting: **Pat wicker** is the new president and **Carl Petterson** is the new vice president. Other officers remain the same. Thanks also go to the retiring officers: **Gary Martin** and **Bart Pond**. The **January meeting** is scheduled for 1 pm January 10th at **Bart Pond's**. See enclosed map for directions.

The **SW Portland Model Engineers** met twice recently to test if there is enough interest in a small local group meeting. So far so good. Monthly meetings are tentatively planned for the fourth Saturdays.

Dave Francisco, the keeper of the mailing list, thanks you for your timely payments. For those paying in January, he suggests you mail to him or bring a **check** to the meeting for \$12. It is easier to keep track of those who paid with a check. He won't, however, turn away cash payments.

Meeting Schedule

All Following Subject to Change: **February 14**: Mesher Tool, NW Portland, **March 13**: Paul Pierce Antique computer collection, NE Portland.

Classified from Wes Ramsey 723-5642:

- >>> For sale: 10" Craftsman Radial saw with stand.
- >>> Lincoln gas powered welder on wheeled cart.
- >>> Small engine repair class starts at Mt Hood CC Jan. 5 2004. Senior discount gets you in for only \$5.00.

For the Beginner # 11

PRINCIPALS OF CUTTING METAL

www.portlandmodelengineers.org

In machining operations, the tool material rotates or moves in a straight line or the work piece rotates or moves. The tool must be made to move into the work material to cut a chip. This is called feed. The amount of machine feed controls the thickness of the chip. Besides the use of single point tools with one cutting edge, as they are called in lathe, shaper, and planer operations, there are multiple point tools such as milling machine cutters, drill, and reamers.

An important aspect of the cutting tool is the angle of rake. Looking at the side of the tool this is the undercutting or lack of undercutting of the tool. Positive and negative rake have different effects on the chip and surface finish. Zero and negative rake tools are stronger and have longer working life than positive rake. Negative rake tools produce poor finishes at low cutting speeds, but give a good finish at higher speeds. Positive rake tools are freer cutting at low speeds and can produce good finishes when they are properly sharpened.



A common misconception is that material splits ahead of the tool as wood does when it is being split. This is not true with metal; the metal is sheared off and does not split ahead of the chip. The metal is forced along in the direction of the cut and the grains are elongated and distorted ahead of the tool. The surface is disrupted more with the tool having the negative rake than with the tool with the positive rake. Higher speeds give better surface finishes.

Wes Ramsey

GEARS Honor List:


PME

Doug Auburg Henry Casson Chuck Clark Dave Francisco Leroy W. Johnson Bill Miller Alan Painter


Other clubs Larry Gavin

Gavin Wayne Esauk Mel Hoffman

Thanks, Pat Wicker







Pfaltzgraff (shown in the inset) using the modi-

fied power file shown. Jim constructed his own scraper bit which he inserted into the power file thus making a power

> scraper. Jim says this makes exacting work much easier than hand


scraping.

Bob Eaton (left) describes the progress he is making on his four cylinder in line gas engine.

Below left is one of Paul and Sharon's planes being admired by club members.

Below right is a close up of part of the calliope under repair by Paul Lawson.

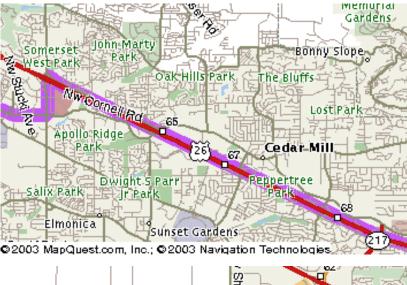
At right, **Tom Hammond** describes the features of the light weight Quorn he built.

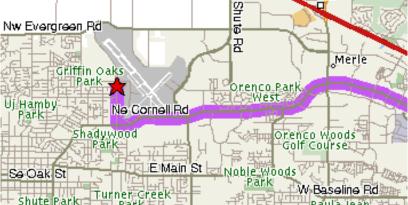












Directions to **Bartlett's 1900 NE 25th Ave. Hillsboro**

From Mapquest

- 1. From US-26 West bound from Portland I405 toward BEAVERTON travel 9.66 miles.
- 2. Take the 185TH AVE. exit- exit number 64- toward ROCK CR. Travel 0.29 miles
 - 3. Turn LEFT onto NW 185TH AVE.

Travel 0.58 miles

- 4. Turn RIGHT onto NW CORNELL RD. Travel 4.61 miles
- 5. Turn RIGHT onto NE 25TH AVE Travel 0.57 miles
- 6. Turn right into parking area. Travel 2 blocks and park in right hand lot.

Total Distance: 16 miles

GPS 45.538812, 122.956887 or 45 32.329, 122 57.413



President's Corner:

We have had 2 very good years with Gary Martin as President and Bart Pond as Vice President. I am sure we all appreciate the efforts they put forth so take the time at the next meeting to personally shake their hands and thank them.

I also want to thank all of the other members of the board for agreeing to fill their positions for another year. The success of the club depends on efforts of these craftsmen.

We have kicked off the fund raising for the Gas Engines and Antique Reproductions Show (GEARS). To date we have only collected a little over \$700 so we have a long way to go. I know that with the holidays it can be tough to scrap up a donation but this is for a good cause and I would sure like to be able to brag to the other clubs that PME had 100% participation. An idea for you to consider is to clean out your shop and bring things to the meeting that we can auction off and then donate the money to GEARS. This is a way for you to make a donation to a good cause and make some room in your shop. If you wish to send in a check please send it to:

Oregon Home Machinist c/oPat Wicker 20540 SW Kawanda Ct Tualatin.OR97062

See you at the club meeting in January.